

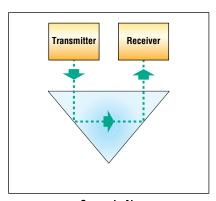


OPL

Optical Liquid Level Sensors

- Very small OEM type optical level sensors
- Standard rubber grommet fitting for commercial applications
- Estel sensor material suitable for pure water and most oils
- Polysulphone sensor material option for acids and alkalines or high temperatures

- DC powered at 5 VDC, other voltages are available on request
- PNP transistor output



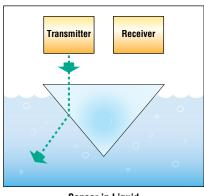
Sensor in Air

■ Operational Description

The OPL series utilizes the optical principles of a prism to detect the presence or absence of a liquid as compared with air. The sensor contains a small infrared LED and a phototransistor light receiver. Light from the LED is directed into the prism at the tip of the sensor. When the container is empty, light from the LED is reflected within the prism back to the receiver. As the liquid rises to cover the sensor, light is refracted out into the liquid and is not returned to the receiver. The change in state is detected and results in an output signal.

The OPL is designed to meet standards set by major food and health agencies around the world. It conforms to the Japan Ministry of Health and Welfare and to the FDA standards in the USA.

UL approved components are used in construction of the sensor.



Sensor in Liquid





Applications

The OPL series of sensors are designed for low cost liquid level monitoring and leak detection. Typical industries served are: semiconductor, clean water, pharmaceutical, automotive OEM, machine tool, home appliances such as oil fitted heaters, and electrical equipment such as liquid insulated transformers and capacitors.

The optical principle employed is suitable for pure liquids (no

suspended solids to coat sensor and block optical beam). Typical liquids sensed are: petroleum and vegetable oils (diesel, kerosene, gasoline, hydraulic, lubricant, transmission fluid), alcohols (ethyl, methyl), ethylene glycol (antifreeze) and pure water (DI or distilled water).

Options

Polysulphone sensor body will allow for use in caustic liquids such as acids and alkalines. Check chemical compatibility tables at the APG website or other sources for specific compatibility.

■ Specifications

	OPL-003	OPL-004	OPL-006
PERFORMANCE			
Function:	Switch on low level	Switch on high level	Switch on low level
Sensor Output:	PNP open collector;	PNP open collector;	PNP open collector;
	18 mA max.	18 mA max.	18 mA max.
	500 mA PNP	500 mA PNP	500 mA PNP
Approvals:	UL approved components	UL approved components	UL approved components
ELECTRICAL			
Supply Voltage:	5 VDC (±0.5 VDC)	5 VDC (±0.5 VDC)	5 VDC (±0.5 VDC)
	10-30 VDC on request	10-30 VDC on request	10-30 VDC on request
Wiring:	#26 AWG, 3 cond.	#26 AWG, 3 cond.	#26 AWG, 3 cond.
	Connectors available	Connectors available	Connectors available
PHYSICAL			
Material:	Estel sensor (standard)	Estel sensor (standard)	Polysulphone (standard)
Potting Compound:	Ероху	Ероху	Silicone
Dimensions:	0.45 x 1.83 in. standard	0.45 x 1.48 in. standard	0.45 x 1.48 in. standard
	(11.5 dia. x 46.5 mm)	(11.5 dia. x 37.5 mm)	(11.5 dia. x 37.5 mm)
Rating:	NEMA 6P/IP67	NEMA 6P/IP67	NEMA 6P/IP67
Mounting:	Rubber grommet (standard)	Rubber grommet (standard)	Rubber grommet (standard)
ENVIRONMENTAL			
Operating Temperature:	-4 to 140°F (-20 to 60°C)	-4 to 140°F (-20 to 60°C)	-4 to 302°F (-20 to 150°C)
Storage Temperature:	-22 to 158°F (-30 to 70°C)	-22 to 158°F (-30 to 70°C)	-22 to 338°F (-30 to 170°C)
Maximum Pressure:	10 bar, 145 psi (1 Mpa)	10 bar, 145 psi (1 Mpa)	10 bar, 145 psi (1 Mpa)



■ Corrosion Resistance Guide

Estel Body Material of Optic Level Sensor and Thermistor Level Sensor

This chart is intended as a general guide and has been complied from many sources believed to be reliable, however, no guarantee is implied. Because of the extensive scope of this field, the tabulation is not complete or conclusive. Corrosion rates vary widely with concentration, temperature and the presence of abrasives. Impurities or other trace elements common in industrial liquids may inhibit or accelerate the reaction of the material.

Key to Ratings:

A:	No effect	Usable	
B:	Minor effect	Usable, but life my be	
		shorter than usual	
C:	Fair to poor	Do not use	
D:	Not recommended	Do not use	

Chemical		Rating
Acetic Acid	5%	В
Acetic Acid	10%	D
Acetone		С
Alcohols	Ethyl	Α
	Methyl	Α
Aromatic Solvents		С
ASTM Motor Fuel	Α	Α
	В	Α
	С	С
ASTM Ref Oil	#1	Α
	#2	Α
	#3	Α
Beer		Α
Benzene		С
Bleaching Liquors	5%	Α
	10%	С
Calcium Hydroxide		В
Calcium Hypochlorite	5%	Α
	10%	С
Calcium Oxide		В
Chlorine Water		D
Chlorine		D
Cider (Apple Juice)		В
Ethanol		Α
Ethylene Glycol		Α
Fatty Acid		В
Ferric Chloride		С
Ferrous Sulfate		В
Fruit Juice		В
Gasoline		Α
Glucose (Corn Syrup)		В
Glue, P.V.A.		В
Glycerin		Α
Grease		Α
n-Hexane		С
Hydrochloric Acid		D
Hydrogen Peroxide		D
Jet Fuel/ASTM-A		D
Kerosene		Α
Lubricant Oil		Α

Chemical	R	ating
Methanol		A
Methyl Ethyl Ketone		В
Methyl Isobutyl Ketone		В
Milk		Α
Naphtha		В
Nitric Acid		D
Oils	Aniline	D
	Castor	Α
	Corn	Α
	Diesel Fuel	Α
	Fuel	Α
	Mineral	Α
	Silicone	Α
	Transmission	ı A
	Vegetable	Α
Petroleum		В
Propane (LPG)		В
Propylene Glycol		Α
Salt Brine (NaCl Saturate	d)	Α
Sea Water		Α
Soap Solutions		Α
Sodium Carbonate		В
Sodium Bicarbonate		В
Sodium Chloride		Α
Sodium Hydroxide	10%	Α
	20%	В
	50%	D
Sodium Hypochlorite	20%	Α
	100%	D
Sulfuric Acid	10%	Α
	25%	В
	50%	D
Toluene		С
Urea		В
Vinegar		С
Water	Fresh	Α
	Salt	Α
Whiskey		В
Wine		Α
Xylene		С

Specifications are subject to change without notice.

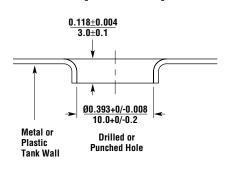
Immersion test conditions: 73°F (23°C) x 672 hours

The estel material is chemically similar to DuPont Hytrel® (Reg TME.I. DuPont de Nemours & Co.)

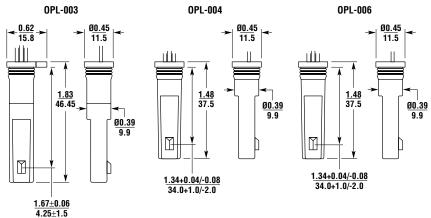


■ Installation

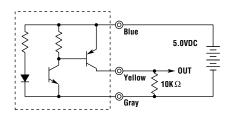
Standard rubber grommet mounting.



■ Dimensions — in./mm



■ Wiring



■ Ordering Information

